

Product Installation Guidelines

Document No.: 001.00.50.11 Version 2, 29th March 2023, Page **1** of **5**

Safe-Cell[®] CP-BS Prison Ezy-Grip Wall Top Assembly Complete CD

PRODUCT CODES:

- 50117C (Ezy-Grip Cold)
- 50133C (Ezy-Grip Hot)
- 50120C (Multi-Grip Cold)
- 50138C (Multi-Grip Hot)

SPECIFICATIONS

- Designed for maximum protection against vandalism, Safe-Cell[®] Wall Top Assemblies are made from heavy duty components.
- Made of chrome plated brass.
- Quarter turns ceramic disc.
- Machined cold or hot identification button.
- Anti-ligature design.
- Available with either Ezy-Grip or Multi-Grip handle (as shown above).

IMPORTANT: All GalvinCare[®] Safe-Cell Wall Top Assemblies are tested in accordance with AS/NZS 3718 and leave our premises in good working order.

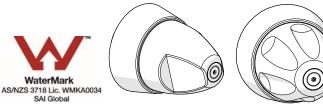
WARNINGS: Special attentions to be paid on notes, photos, images, or drawings of assembly steps marked with the warning symbol.

| TECHNICAL DATA | | |
|--|---------------------------|-----------------------------------|
| Inlet | | 5/8" BSP - Male |
| Outlet | | N/A |
| Headwork | | Ceramic Disc |
| Working Pressure Range (kPa) | Min | 50 |
| | Max | 500 |
| Working Temperature Range (°C) | Min | 5 |
| | Max | 65 |
| Nominal Flow Rate (LPM) | | N/A |
| Finish | | Chrome |
| NOTE: Galvin Engineering continually strive to impro | ve their products Specifi | cations may change without notice |

NOTE: Galvin Engineering continually strive to improve their products. Specifications may change without notice.

TOOLS REQUIRED

- Spanner and 2.5mm hex key - to suit grab screw





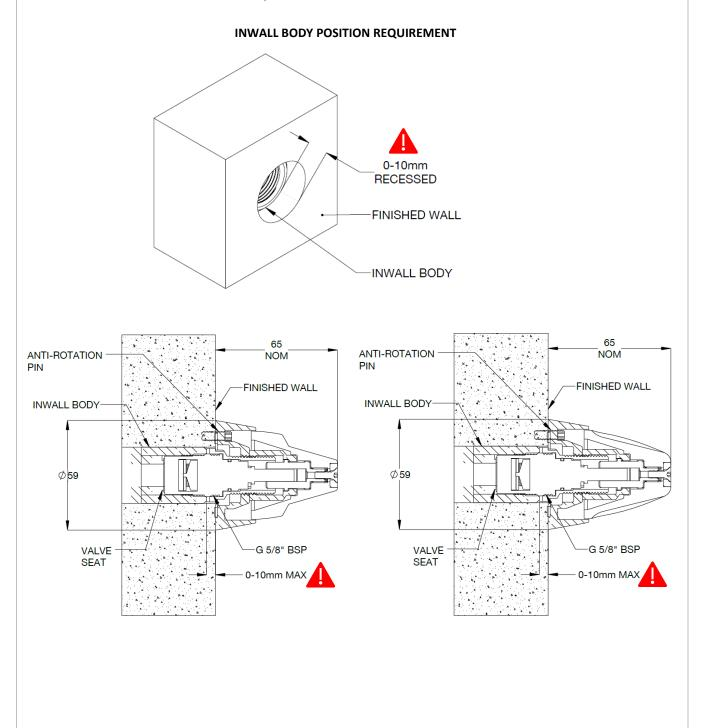
PRE-INSTALLATION

MOUNTING DETAILS

Note: Before installation, all lines must be flushed. We recommend that a line strainer be installed prior to taps to eliminate any foreign material.

Wall body

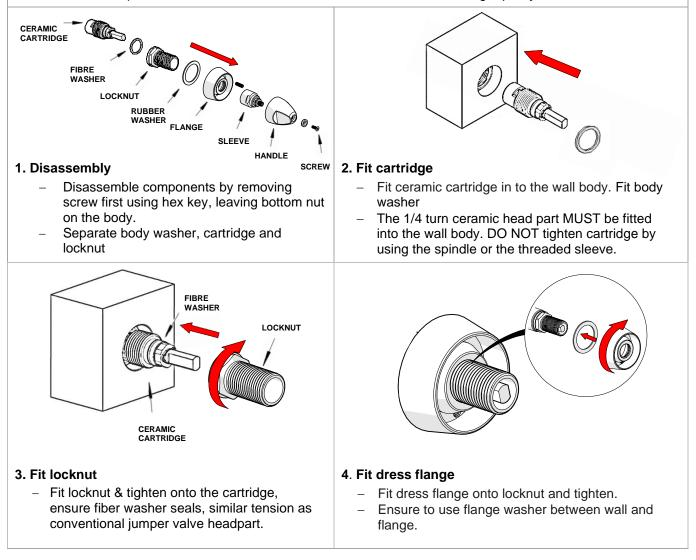
- The maximum distance allowed from the face of the inwall wall body/breech to the finished wall is 10mm. If the wall finish is greater than 10mm from the face of the wall body/breech, then 20mm spindle extensions (Item # 50190) are available. Call 1300 514 074 for more information.
- The thread of the inwall assembly must be 5/8" Female.

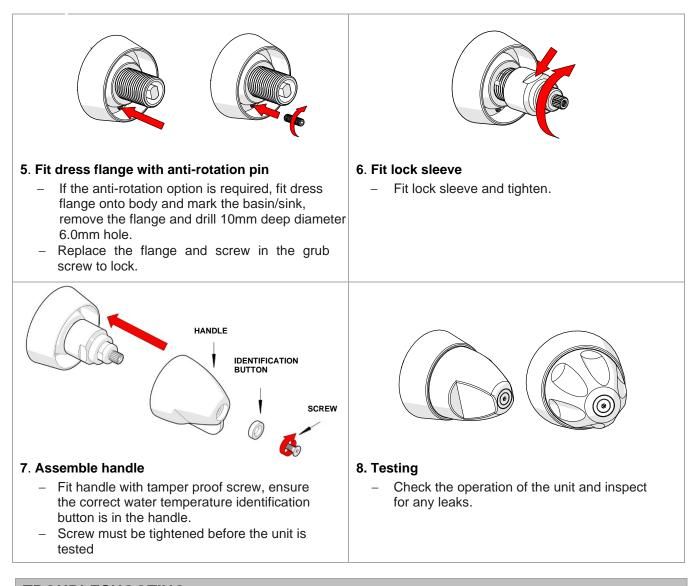


INSTALLATION

INSTALLATION COMPLIANCE: Galvin Engineering products must be installed in accordance with these installation instructions and in accordance with AS/NZS 3500, the PCA and your local regulatory requirements. Water and/or electrical supply conditions must also comply to the applicable national and/or state standards. Failing to comply with these provisions shall void the product warranty and may affect the performance of the product.

IMPORTANT: Whilst our product designs take into account a broad range of installation types and surfaces, it is important that surfaces which fixtures are mounted to are flat and free from defect. This is especially important when installing product ranges that have been designed for correctional and health facilities, where special attention is required to minimise ligature points and areas for concealment of contraband. In addition to ensuring the products are fitted securely and in accordance with the following instructions, consideration shall be given to the use of non-pick mastics such as BASF Sonolastic "Ultra" to ensure a high quality and safe installation.





| TROUBLESHOOTING | | | |
|-------------------------------|--------------------------------------|---|--|
| PROBLEM | CAUSE | RECTIFICATION | |
| Taps are dripping water | Ceramic cartridge is worn or damaged | Remove and inspect the cartridge, remove debris and/or replace cartridge if damaged | |
| Water is not flowing from tap | Water is turned off | Turn on water | |

WARRANTY

The warranty set forth herein is given expressly and is the only warranty given by the Galvin Engineering Pty Ltd. With respect to the product, Galvin Engineering Pty Ltd makes no other warranties, express or implied. Galvin Engineering Pty. Ltd. hereby specifically disclaims all other warranties, express or implied, including but not limited to the implied warranties of merchantability and fitness for a particular purpose.

Galvin Engineering Pty Ltd products are covered under our manufacturer's warranty available for download from www.galvinengineering.com.au Galvin Engineering Pty Ltd expressly warrants that the product is free from operational defects in workmanship and materials for the warranty period as shown on the schedule in the manufacturer's warranty. During the warranty period, Galvin Engineering will replace or repair any defective products manufactured by Galvin Engineering without charge, so long as the terms of the Manufacturer's warranty are complied with.

The remedy described in the first paragraph of this warranty shall constitute the sole and exclusive remedy for breach of warranty, and Galvin Engineering Pty Ltd shall not be responsible for any incidental, special or consequential damages, including without limitation, lost profits or the cost of repairing or replacing other property which is damaged if this product does not work properly, other costs resulting from labour charges, delays, vandalism, negligence, fouling caused by foreign material, damage from adverse water conditions, chemical, electrical or any other circumstances over which Galvin Engineering has no control. This warranty shall be invalidated by any abuse, misuse, misapplication, improper installation or improper maintenance or alteration of the product.

